# The School District of Osceola County Monthly Financial Report 10/31/2022



The School District of Osceola County		Fund Types								
Governmental Balance Sheet	Account									
For the Fiscal Year through 10/31/2022	Number	General	Debt Service	Capital Projects	School Nutrition	Other Federal	CARES Act	Health Insurance	Casualty Loss	Total
		1XX	2XX	3XX	41X	42X	44X	711	712	
ASSETS										
Cash and Cash Equivalents	1110	11,215,109.92	2,467,694.36	229,540,820.58	14,933,750.07	0.00	0.00	6,253,470.95	205,307.61	264,616,153.49
Investments	1160	35,742,263.99	24,607,866.04	304,505,821.44	0.00	0.00	0.00	8,176.37	0.00	364,864,127.84
Taxes Receivable	1120	0.00	0.00	0.00	0.00	0.00	0.00	0.00	0.00	0.00
Accounts Receivable	1130	86,998.14	0.00	0.00	0.00	0.00	17.22	1,716,651.71	0.00	1,803,667.07
Interest Receivable	1170	0.00	0.00	0.00	0.00	0.00	0.00	0.00	0.00	0.00
Due from Reinsurer	1180	0.00	0.00	0.00	0.00	0.00	0.00	0.00	0.00	0.00
Deposits Receivable	1210	0.00	0.00	0.00	0.00	0.00	0.00	0.00	0.00	0.00
Due from Other Funds	1140	24,100,594.42	0.00	1,039,428.16	0.00	0.00	730,876.91	1,867,000.00	0.00	27,737,899.49
Due from Internal Funds	1142	2,151.86	0.00	0.00	0.00	0.00	0.00	0.00	0.00	2,151.86
Due from Other Agencies	1220	198,493.53	0.00	3,489,051.75	0.00	9,312,807.60	15,372,072.90	0.00	0.00	28,372,425.78
Inventory	1150	3,198,294.58	0.00	0.00	819,366.49	0.00	0.00	0.00	0.00	4,017,661.07
Prepaid Items	1230	0.00	0.00	0.00	0.00	0.00	0.00	0.00	2,336,392.16	2,336,392.16
Capital Assets	1300	0.00	0.00	0.00	0.00	0.00	0.00	3,122,709.63	0.00	3,122,709.63
Total Assets		74,543,906.44	27,075,560.40	538,575,121.93	15,753,116.56	9,312,807.60	16,102,967.03	12,968,008.66	2,541,699.77	696,873,188.39
LIABILITIES AND FUND BALANCES										
LIABILITIES										
Salaries and Benefits Payable	2110	92,189.03	0.00	0.00	15,325.43	0.00	10,874.06	0.00	0.00	118,388.52
Payroll Deductions and Withholdings	2170	5,396,383.90	0.00	0.00	231,795.53	497,468.71	201,106.14	0.00	0.00	6,326,754.28
Accounts Payable	2120	69,306.12	0.00	28.67	0.00	0.00	17.22	0.00	0.00	69,352.01
Judgments Payable	2130	0.00	0.00	0.00	0.00	0.00	0.00	0.00	0.00	0.00
Construction Contracts Payable	2140	0.00	0.00	0.00	0.00	0.00	0.00	0.00	0.00	0.00
Construction Contracts Payable-Retained	2150	0.00	0.00	0.00	0.00	0.00	0.00	0.00	0.00	0.00
Matured Interest Payable	2190	0.00	0.00	0.00	0.00	0.00	0.00	0.00	0.00	0.00
Due to Fiscal Agent	2240	0.00	0.00	0.00	0.00	0.00	0.00	0.00	0.00	0.00
Sales Tax Payable	2260	636.19	0.00	0.00	0.00	0.00	0.00	0.00	0.00	636.19
Estimated Liability Self Insurance	2270	0.00	0.00	0.00	0.00	0.00	0.00	5,521,932.55	1,118,640.43	6,640,572.98
Accrued Interest Payable	2210	0.00	0.00	0.00	0.00	0.00	0.00	0.00	0.00	0.00
Deposits Payable	2220	0.00	0.00	0.00	0.00	0.00	0.00	0.00	0.00	0.00
Due to Other Agencies	2230	3,850,435.94	0.00	0.00	116,251.93	279,773.17	1,074,339.75	0.00	0.00	5,320,800.79
Due to Other Funds	2160	0.01	0.00	2,518,703.90	0.00	8,535,565.72	14,816,629.86	1,867,000.00	0.00	27,737,899.49
Due to Internal Funds	2162	493.24	0.00	0.00	0.00	0.00	0.00	0.00	0.00	493.24
Deferred Revenue	2410	109,152.33	0.00	2,371.29	107,855.03	0.00	0.00	0.00	0.00	219,378.65
Total Liabilities		9,518,596.76	0.00	2,521,103.86	471,227.92	9,312,807.60	16,102,967.03	7,388,932.55	1,118,640.43	46,434,276.15
FUND BALANCES										
Total Fund Balances	2700	65,025,309.68	27,075,560.40	536,054,018.07	15,281,888.64	0.00	0.00	5,579,076.11	1,423,059.34	650,438,912.24
Total Liabilities and Fund Balances		74,543,906.44	27,075,560.40	538,575,121.93	15,753,116.56	9,312,807.60	16,102,967.03	12,968,008.66	2,541,699.77	696,873,188.39

		General Fund					
The School District of Osceola County							
Revenue & Expenditures - Budget And Actual	Account	Budgeted	Amounts	Actual	Percentage of		
For the Fiscal Year through 10/31/2022	Number	Original	Current	Amounts	Current Budget		
REVENUE							
Federal Direct	3100	570,000.00	570,000.00	188,430.62	33.06%		
Federal Through State	3200	2,000,000.00	2,000,000.00	15,074.74	0.75%		
State Sources	3300	421,934,298.00	421,997,298.00	140,962,968.22	33.40%		
Local Sources	3400	183,045,033.31	185,493,071.37	4,312,922.18	2.33%		
Total Revenues		607,549,331.31	610,060,369.37	145,479,395.76	23.85%		
EXPENDITURES							
Current:							
Instruction	5000	436,024,156.35	438,421,530.57	107,823,780.76	24.59%		
Pupil Personnel Services	6100	31,982,989.91	31,982,989.91	8,564,451.13	26.78%		
Instructional Media Services	6200	6,139,302.57	6,139,302.57	1,410,047.39	22.97%		
Instruction and Curriculum Development Services	6300	19,659,916.05	19,659,916.05	5,375,109.46	27.34%		
Instructional Staff Training Services	6400	6,150,560.55	6,255,361.55	1,619,183.34	25.88%		
Instruction Related Technology	6500	2,459,084.00	2,459,084.00	758,266.44	30.84%		
Board	7100	1,619,858.82	1,619,858.82	548,617.29	33.87%		
General Administration	7200	2,244,639.69	2,244,639.69	788,648.35	35.13%		
School Administration	7300	27,992,025.35	27,992,025.35	8,978,343.02	32.07%		
Facilities Acquisition and Construction	7400	15,507,198.49	15,507,198.49	4,005,610.08	25.83%		
Fiscal Services	7500	2,629,511.51	2,629,511.51	948,524.13	36.07%		
Food Services	7600	446,563.75	446,563.75	109,453.01	24.51%		
Central Services	7700	9,120,529.19	9,129,392.03	3,167,852.46	34.70%		
Pupil Transportation Services	7800	29,101,219.69	29,101,219.69	7,418,990.22	25.49%		
Operation of Plant	7900	46,024,039.92	46,024,039.92	13,740,458.32	29.85%		
Maintenance of Plant	8100	12,328,090.46	12,328,090.46	3,426,064.69	27.79%		
Administrative Tech Services	8200	5,820,630.96	5,820,630.96	1,889,429.97	32.46%		
Community Services	9100	5,431,294.63	5,431,294.63	1,274,597.81	23.47%		
Debt Service	9200	0.00	0.00	0.00	0.00%		
Total Expenditures		660,681,611.89	663,192,649.95	171,847,427.87	25.91%		
Excess (Deficiency) of Revenues Over (Under) Expenditures		(53,132,280.58)	(53,132,280.58)	(26,368,032.11)			
OTHER FINANCING SOURCES (USES)							
Long-term Debt Proceeds, Sales of Capital Assets, & Loss Recoveries		100,000.00	100,000.00	56,192.15			
Transfers In	3600	24,484,224.00	24,484,224.00	3,666,834.74			
Transfers Out	9700	(3,000,000.00)	(3,000,000.00)	0.00			
Total Other Financing Sources (Uses)		21,584,224.00	21,584,224.00	3,723,026.89			
Net Change in Fund Balances		(31,548,056.58)	(31,548,056.58)	(22,645,005.22)			
Fund Balances, Prior Year	2800	87,670,314.90	87,670,314.90	87,670,314.90			
Adjustment to Fund Balances	2891	E0 400 070 07	E0 406 575 5	05.005.555			
Fund Balances, Current Year	2700	56,122,258.32	56,122,258.32	65,025,309.68			

		Debt Service Fund			
The School District of Osceola County					
Revenue & Expenditures - Budget And Actual	Account	Budgeted	Amounts	Actual	Percentage of
For the Fiscal Year through 10/31/2022	Number	Original	Current	Amounts	Current Budget
REVENUE					
Federal Direct	3100	2,215,107.00	2,215,107.00	1,107,553.50	50.00%
Federal Through State	3200	0.00	0.00	0.00	0.00%
State Sources	3300	566,638.29	566,638.29	0.00	0.00%
Local Sources	3400	1,052,636.40	1,052,636.40	(841,123.81)	-79.91%
Total Revenues		3,834,381.69	3,834,381.69	266,429.69	6.95%
EXPENDITURES					
Current:					
Instruction	5000	0.00	0.00	0.00	0.00%
Pupil Personnel Services	6100	0.00	0.00	0.00	0.00%
Instructional Media Services	6200	0.00	0.00	0.00	0.00%
Instruction and Curriculum Development Services	6300	0.00	0.00	0.00	0.00%
Instructional Staff Training Services	6400	0.00	0.00	0.00	0.00%
Instruction Related Technology	6500	0.00	0.00	0.00	0.00%
Board	7100	0.00	0.00	0.00	0.00%
General Administration	7200	0.00	0.00	0.00	0.00%
School Administration	7300	0.00	0.00	0.00	0.00%
Facilities Acquisition and Construction	7400	0.00	0.00	0.00	0.00%
Fiscal Services	7500	0.00	0.00	0.00	0.00%
Food Services	7600	0.00	0.00	0.00	0.00%
Central Services	7700	0.00	0.00	0.00	0.00%
Pupil Transportation Services	7800	0.00	0.00	0.00	0.00%
Operation of Plant	7900	0.00	0.00	0.00	0.00%
Maintenance of Plant	8100	0.00	0.00	0.00	0.00%
Administrative Tech Services	8200	0.00	0.00	0.00	0.00%
Community Services	9100	0.00	0.00	0.00	0.00%
Debt Service	9200	39,069,323.85	39,069,323.85	16,185,299.50	41.43%
Total Expenditures		39,069,323.85	39,069,323.85	16,185,299.50	41.43%
Excess (Deficiency) of Revenues Over (Under) Expenditures		(35,234,942.16)	(35,234,942.16)	(15,918,869.81)	
OTHER FINANCING SOURCES (USES)					
Long-term Debt Proceeds, Sales of Capital Assets, & Loss Recoveries	3700	0.00	0.00	0.00	
Payment to Escrow Agent	9276	0.00	0.00	0.00	
Transfers In	3600	37,447,033.26	37,447,033.26	15,170,148.00	
Transfers Out	9700	0.00	0.00	0.00	
Total Other Financing Sources (Uses)		37,447,033.26	37,447,033.26	15,170,148.00	
Net Change in Fund Balances		2,212,091.10	2,212,091.10	(748,721.81)	
Fund Balances, Prior Year	2800	27,824,282.21	27,824,282.21	27,824,282.21	
Adjustment to Fund Balances	2891				
Fund Balances, Current Year	2700	30,036,373.31	30,036,373.31	27,075,560.40	

		Capital Projects Fund					
The School District of Osceola County							
Revenue & Expenditures - Budget And Actual	Account	Budgeted	Amounts	Actual	Percentage of		
For the Fiscal Year through 10/31/2022	Number	Original	Current	Amounts	Current Budget		
REVENUE							
Federal Direct	3100	0.00	0.00	0.00	0.00%		
Federal Through State	3200	0.00	0.00	0.00	0.00%		
State Sources	3300	9,110,000.00	9,110,000.00	3,014,413.00	33.09%		
Local Sources	3400	196,944,371.00	196,944,371.00	33,322,827.27	16.92%		
Total Revenues		206,054,371.00	206,054,371.00	36,337,240.27	17.63%		
EXPENDITURES							
Current:							
Instruction	5000	0.00	0.00	0.00	0.00%		
Pupil Personnel Services	6100	0.00	0.00	0.00	0.00%		
Instructional Media Services	6200	0.00	0.00	0.00	0.00%		
Instruction and Curriculum Development Services	6300	0.00	0.00	0.00	0.00%		
Instructional Staff Training Services	6400	0.00	0.00	0.00	0.00%		
Instruction Related Technology	6500	0.00	0.00	0.00	0.00%		
Board	7100	0.00	0.00	0.00	0.00%		
General Administration	7200	0.00	0.00	0.00	0.00%		
School Administration	7300	0.00	0.00	0.00	0.00%		
Facilities Acquisition and Construction	7400	452,311,844.50	452,311,844.50	22,309,431.14	4.93%		
Fiscal Services	7500	0.00	0.00	0.00	0.00%		
Food Services	7600	0.00	0.00	0.00	0.00%		
Central Services	7700	0.00	0.00	0.00	0.00%		
Pupil Transportation Services	7800	0.00	0.00	0.00	0.00%		
Operation of Plant	7900	0.00	0.00	0.00	0.00%		
Maintenance of Plant	8100	0.00	0.00	0.00	0.00%		
Administrative Tech Services	8200	0.00	0.00	0.00	0.00%		
Community Services	9100	0.00	0.00	0.00	0.00%		
Debt Service	9200	0.00	0.00	0.00	0.00%		
Total Expenditures		452,311,844.50	452,311,844.50	22,309,431.14	4.93%		
Excess (Deficiency) of Revenues Over (Under) Expenditures		(246,257,473.50)	(246,257,473.50)	14,027,809.13			
OTHER FINANCING SOURCES (USES)							
Long-term Debt Proceeds, Sales of Capital Assets, & Loss Recoveries		0.00	0.00	0.00			
Transfers In	3600	0.00	0.00	0.00			
Transfers Out	9700	(61,931,257.26)	(61,931,257.26)	(18,836,982.74)			
Total Other Financing Sources (Uses)		(61,931,257.26)	(61,931,257.26)	(18,836,982.74)			
Net Change in Fund Balances		(308,188,730.76)	(308,188,730.76)	(4,809,173.61)			
Fund Balances, Prior Year	2800	540,863,191.68	540,863,191.68	540,863,191.68			
Adjustment to Fund Balances	2891						
Fund Balances, Current Year	2700	232,674,460.92	232,674,460.92	536,054,018.07			

		School Nutrition Services					
The School District of Osceola County							
Revenue & Expenditures - Budget And Actual	Account	Budgeted	Amounts	Actual	Percentage of		
For the Fiscal Year through 10/31/2022	Number	Original	Current	Amounts	Current Budget		
REVENUE							
Federal Direct	3100	0.00	0.00	0.00	0.00%		
Federal Through State	3200	29,737,129.00	29,737,129.00	6,777,629.14	22.79%		
State Sources	3300	445,500.00	445,500.00	0.00	0.00%		
Local Sources	3400	2,895,800.00	2,895,800.00	659,025.75	22.76%		
Total Revenues		33,078,429.00	33,078,429.00	7,436,654.89	22.48%		
EXPENDITURES							
Current:							
Instruction	5000	0.00	0.00	0.00	0.00%		
Pupil Personnel Services	6100	0.00	0.00	0.00	0.00%		
Instructional Media Services	6200	0.00	0.00	0.00	0.00%		
Instruction and Curriculum Development Services	6300	0.00	0.00	0.00	0.00%		
Instructional Staff Training Services	6400	0.00	0.00	0.00	0.00%		
Instruction Related Technology	6500	0.00	0.00	0.00	0.00%		
Board	7100	0.00	0.00	0.00	0.00%		
General Administration	7200	0.00	0.00	0.00	0.00%		
School Administration	7300	0.00	0.00	0.00	0.00%		
Facilities Acquisition and Construction	7400	0.00	0.00	0.00	0.00%		
Fiscal Services	7500	0.00	0.00	0.00	0.00%		
Food Services	7600	41,744,625.48	41,744,625.48	7,897,191.07	18.92%		
Central Services	7700	0.00	0.00	0.00	0.00%		
Pupil Transportation Services	7800	0.00	0.00	0.00	0.00%		
Operation of Plant	7900	0.00	0.00	0.00	0.00%		
Maintenance of Plant	8100	0.00	0.00	0.00	0.00%		
Administrative Tech Services	8200	0.00	0.00	0.00	0.00%		
Community Services	9100	0.00	0.00	0.00	0.00%		
Debt Service	9200	0.00	0.00	0.00	0.00%		
Total Expenditures		41,744,625.48	41,744,625.48	7,897,191.07	18.92%		
Excess (Deficiency) of Revenues Over (Under) Expenditures		(8,666,196.48)	(8,666,196.48)	(460,536.18)			
OTHER FINANCING SOURCES (USES)							
Long-term Debt Proceeds, Sales of Capital Assets, & Loss Recoverie		0.00	0.00	0.00			
Transfers In	3600	0.00	0.00	0.00			
Transfers Out	9700	0.00	0.00	0.00			
Total Other Financing Sources (Uses)		0.00	0.00	0.00			
Net Change in Fund Balances		(8,666,196.48)	(8,666,196.48)	(460,536.18)			
Fund Balances, Prior Year	2800	15,742,424.82	15,742,424.82	15,742,424.82			
Adjustment to Fund Balances	2891						
Fund Balances, Current Year	2700	7,076,228.34	7,076,228.34	15,281,888.64			

		Other Federal					
The School District of Osceola County							
Revenue & Expenditures - Budget And Actual	Account	Budgeted	Amounts	Actual	Percentage of		
For the Fiscal Year through 10/31/2022	Number	Original	Current	Amounts	<b>Current Budget</b>		
REVENUE							
Federal Direct	3100	1,427,939.13	2,381,278.13	650,366.96	27.31%		
Federal Through State	3200	59,108,124.08	63,415,351.63	10,568,615.40	16.67%		
State Sources	3300	0.00	0.00	0.00	0.00%		
Local Sources	3400	0.00	0.00	0.00	0.00%		
Total Revenues		60,536,063.21	65,796,629.76	11,218,982.36	17.05%		
EXPENDITURES							
Current:							
Instruction	5000	38,132,283.17	41,022,334.02	5,567,574.09	13.57%		
Pupil Personnel Services	6100	2,382,486.60	2,446,369.10	505,259.98	20.65%		
Instructional Media Services	6200	36,434.80	74,742.40	0.00	0.00%		
Instruction and Curriculum Development Services	6300	10,243,898.69	10,675,537.35	2,830,825.08	26.52%		
Instructional Staff Training Services	6400	6,356,407.80	7,510,191.53	982,955.79	13.09%		
Instruction Related Technology	6500	82,029.44	82,029.44	27,560.80	33.60%		
Board	7100	0.00	0.00	0.00	0.00%		
General Administration	7200	955,269.04	1,159,972.20	205,810.16	17.74%		
School Administration	7300	2,321.28	30,807.78	1,355.72	4.40%		
Facilities Acquisition and Construction	7400	0.00	0.00	0.00	0.00%		
Fiscal Services	7500	0.00	0.00	0.00	0.00%		
Food Services	7600	0.00	0.00	0.00	0.00%		
Central Services	7700	628,123.31	944,905.97	393,877.26	41.68%		
Pupil Transportation Services	7800	88,428.24	214,061.33	28,090.28	13.12%		
Operation of Plant	7900	0.00	0.00	0.00	0.00%		
Maintenance of Plant	8100	46,816.95	46,816.95	15,644.87	33.42%		
Administrative Tech Services	8200	31,515.55	31,515.55	7,211.33	22.88%		
Community Services	9100	1,550,048.34	1,557,346.14	652,817.00	41.92%		
Debt Service	9200	0.00	0.00	0.00	0.00%		
Total Expenditures		60,536,063.21	65,796,629.76	11,218,982.36	17.05%		
Excess (Deficiency) of Revenues Over (Under) Expenditures		0.00	0.00	0.00			
OTHER FINANCING SOURCES (USES)							
Long-term Debt Proceeds, Sales of Capital Assets, & Loss Recoveries		0.00	0.00	0.00			
Transfers In	3600	0.00	0.00	0.00			
Transfers Out	9700	0.00	0.00	0.00			
Total Other Financing Sources (Uses)		0.00	0.00	0.00			
Net Change in Fund Balances		0.00	0.00	0.00			
Fund Balances, Prior Year	2800	0.00	0.00	0.00			
Adjustment to Fund Balances	2891			<u>-</u>			
Fund Balances, Current Year	2700	0.00	0.00	0.00			

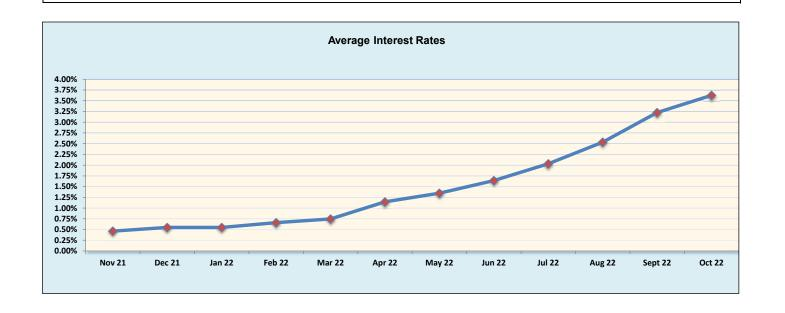
		CARES Act						
The School District of Osceola County								
Revenue & Expenditures - Budget And Actual	Account	Budgeted	Amounts	Actual	Percentage of			
For the Fiscal Year through 10/31/2022	Number	Original	Current	Amounts	Current Budget			
REVENUE								
Federal Direct	3100	1,383,135.87	1,383,135.87	1,383,135.87	100.00%			
Federal Through State	3200	144,731,534.18	149,717,439.18	23,386,141.93	15.62%			
State Sources	3300	0.00	0.00	0.00	0.00%			
Local Sources	3400	0.00	0.00	385,180.47	0.00%			
Total Revenues		146,114,670.05	151,100,575.05	25,154,458.27	16.65%			
EXPENDITURES								
Current:								
Instruction	5000	90,982,826.50	96,026,658.62	14,932,497.35	15.55%			
Pupil Personnel Services	6100	2,542,867.90	5,501,505.86	1,138,463.11	20.69%			
Instructional Media Services	6200	91,825.96	1,487,812.66	454,901.34	30.58%			
Instruction and Curriculum Development Services	6300	2,661,314.38	3,082,469.75	634,277.61	20.58%			
Instructional Staff Training Services	6400	16,491,235.40	14,904,869.00	1,888,583.07	12.67%			
Instruction Related Technology	6500	16,621,192.80	14,084,204.96	2,295,358.50	16.30%			
Board	7100	0.00	0.00	0.00	0.00%			
General Administration	7200	4,991,101.03	4,787,532.34	436,031.27	9.11%			
School Administration	7300	0.00	687,139.15	687,139.15	100.00%			
Facilities Acquisition and Construction	7400	5,140,415.40	5,233,201.48	73,796.75	1.41%			
Fiscal Services	7500	136,903.85	215,202.75	65,202.75	30.30%			
Food Services	7600	0.00	414,288.95	414,288.95	100.00%			
Central Services	7700	2,646,274.08	1,139,252.06	783,740.39	68.79%			
Pupil Transportation Services	7800	1,460,806.14	917,185.36	389,145.60	42.43%			
Operation of Plant	7900	2,235,538.05	1,833,515.63	493,203.26	26.90%			
Maintenance of Plant	8100	12,432.23	143,846.79	136,555.64	94.93%			
Administrative Tech Services	8200	99,936.33	562,522.28	251,906.12	44.78%			
Community Services	9100	0.00	79,367.41	79,367.41	100.00%			
Debt Service	9200	0.00	0.00	0.00	0.00%			
Total Expenditures		146,114,670.05	151,100,575.05	25,154,458.27	16.65%			
Excess (Deficiency) of Revenues Over (Under) Expenditures		0.00	0.00	0.00				
OTHER FINANCING SOURCES (USES)								
Long-term Debt Proceeds, Sales of Capital Assets, & Loss Recoveries		0.00	0.00	0.00				
Transfers In	3600	0.00	0.00	0.00				
Transfers Out	9700	0.00	0.00	0.00				
Total Other Financing Sources (Uses)		0.00	0.00	0.00				
Net Change in Fund Balances		0.00	0.00	0.00				
Fund Balances, Prior Year	2800	0.00	0.00	0.00				
Adjustment to Fund Balances	2891							
Fund Balances, Current Year	2700	0.00	0.00	0.00				

		Health Insurance			
The School District of Osceola County					
Revenue & Expenditures - Budget And Actual	Account	Budgeted	Amounts	Actual	Percentage of
For the Fiscal Year through 10/31/2022	Number	Original	Current	Amounts	Current Budget
REVENUE					
Federal Direct	3100	0.00	0.00	0.00	0.00%
Federal Through State	3200	0.00	0.00	0.00	0.00%
State Sources	3300	0.00	0.00	0.00	0.00%
Local Sources	3400	57,050,000.00	57,050,000.00	14,486,325.43	25.39%
Total Revenues		57,050,000.00	57,050,000.00	14,486,325.43	25.39%
EXPENDITURES					
Current:					
Instruction	5000	0.00	0.00	0.00	0.00%
Pupil Personnel Services	6100	0.00	0.00	0.00	0.00%
Instructional Media Services	6200	0.00	0.00	0.00	0.00%
Instruction and Curriculum Development Services	6300	0.00	0.00	0.00	0.00%
Instructional Staff Training Services	6400	0.00	0.00	0.00	0.00%
Instruction Related Technology	6500	0.00	0.00	0.00	0.00%
Board	7100	0.00	0.00	0.00	0.00%
General Administration	7200	0.00	0.00	0.00	0.00%
School Administration	7300	0.00	0.00	0.00	0.00%
Facilities Acquisition and Construction	7400	110,000.00	110,000.00	7,940.89	7.22%
Fiscal Services	7500	0.00	0.00	0.00	0.00%
Food Services	7600	0.00	0.00	0.00	0.00%
Central Services	7700	0.00	0.00	0.00	0.00%
Pupil Transportation Services	7800	0.00	0.00	0.00	0.00%
Operation of Plant	7900	0.00	0.00	0.00	0.00%
Maintenance of Plant	8100	0.00	0.00	0.00	0.00%
Administrative Tech Services	8200	0.00	0.00	0.00	0.00%
Community Services	9100	0.00	0.00	0.00	0.00%
Debt Service	9200	0.00	0.00	0.00	0.00%
Proprietary Expenses	9900	63,130,000.00	63,130,000.00	22,783,237.60	36.09%
Total Expenditures		63,240,000.00	63,240,000.00	22,791,178.49	36.04%
Excess (Deficiency) of Revenues Over (Under) Expenditures		(6,190,000.00)	(6,190,000.00)	(8,304,853.06)	
OTHER FINANCING SOURCES (USES)					
Long-term Debt Proceeds, Sales of Capital Assets, & Loss Recoveries	3700	0.00	0.00	0.00	
Transfers In	3600	3,000,000.00	3,000,000.00	0.00	
Transfers Out	9700	0.00	0.00	0.00	
Total Other Financing Sources (Uses)		3,000,000.00	3,000,000.00	0.00	
Change in Net Assets		(3,190,000.00)	(3,190,000.00)	(8,304,853.06)	
Net Assets, Prior Year	2800	13,883,929.17	13,883,929.17	13,883,929.17	
Adjustment to Net Assets	2891				
Net Assets, Current Year	2700	10,693,929.17	10,693,929.17	5,579,076.11	

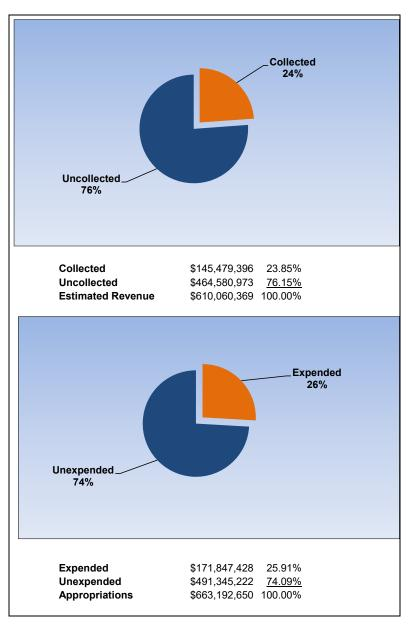
		Casualty Loss					
The School District of Osceola County							
Revenue & Expenditures - Budget And Actual	Account	Budgeted	Amounts	Actual	Percentage of		
For the Fiscal Year through 10/31/2022	Number	Original	Current	Amounts	Current Budget		
REVENUE							
Federal Direct	3100	0.00	0.00	0.00	0.00%		
Federal Through State	3200	0.00	0.00	0.00	0.00%		
State Sources	3300	0.00	0.00	0.00	0.00%		
Local Sources	3400	7,936,669.00	7,936,669.00	1,600,000.00	20.16%		
Total Revenues		7,936,669.00	7,936,669.00	1,600,000.00	20.16%		
EXPENDITURES							
Current:							
Instruction	5000	0.00	0.00	0.00	0.00%		
Pupil Personnel Services	6100	0.00	0.00	0.00	0.00%		
Instructional Media Services	6200	0.00	0.00	0.00	0.00%		
Instruction and Curriculum Development Services	6300	0.00	0.00	0.00	0.00%		
Instructional Staff Training Services	6400	0.00	0.00	0.00	0.00%		
Instruction Related Technology	6500	0.00	0.00	0.00	0.00%		
Board	7100	0.00	0.00	0.00	0.00%		
General Administration	7200	0.00	0.00	0.00	0.00%		
School Administration	7300	0.00	0.00	0.00	0.00%		
Facilities Acquisition and Construction	7400	0.00	0.00	0.00	0.00%		
Fiscal Services	7500	0.00	0.00	0.00	0.00%		
Food Services	7600	0.00	0.00	0.00	0.00%		
Central Services	7700	0.00	0.00	0.00	0.00%		
Pupil Transportation Services	7800	0.00	0.00	0.00	0.00%		
Operation of Plant	7900	0.00	0.00	0.00	0.00%		
Maintenance of Plant	8100	0.00	0.00	0.00	0.00%		
Administrative Tech Services	8200	0.00	0.00	0.00	0.00%		
Community Services	9100	0.00	0.00	0.00	0.00%		
Debt Service	9200	0.00	0.00	0.00	0.00%		
Proprietary Expenses	9900	7,936,669.00	7,936,669.00	2,058,501.27	25.94%		
Total Expenditures		7,936,669.00	7,936,669.00	2,058,501.27	25.94%		
Excess (Deficiency) of Revenues Over (Under) Expenditures		0.00	0.00	(458,501.27)			
OTHER FINANCING SOURCES (USES)							
Long-term Debt Proceeds, Sales of Capital Assets, & Loss Recoveries	3700	0.00	0.00	0.00			
Transfers In	3600	0.00	0.00	0.00			
Transfers Out	9700	0.00	0.00	0.00			
Total Other Financing Sources (Uses)		0.00	0.00	0.00			
Change in Net Assets		0.00	0.00	(458,501.27)			
Net Assets, Prior Year	2800	1,881,560.61	1,881,560.61	1,881,560.61			
Adjustment to Net Assets	2891			·			
Net Assets, Current Year	2700	1,881,560.61	1,881,560.61	1,423,059.34			

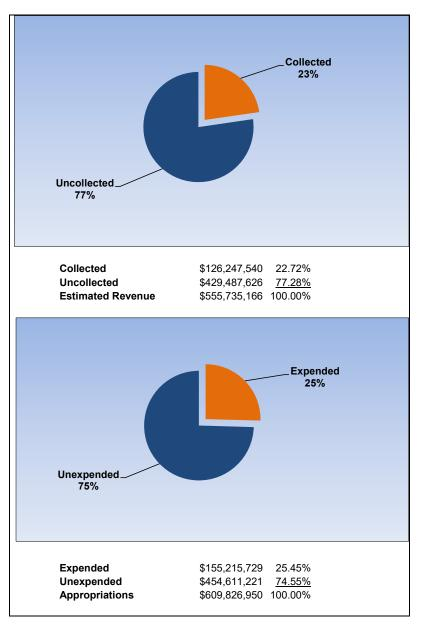
## Investment Summary Oct 2022

	Amou	Interest Rate	
Cash Equivalents:			
State Board of Administration (SBA) Florida Prime	\$ 142,363,248		3.15%
Florida PALM	\$ 52,718,837		3.16%
Money Market	\$ 12,801,126		4.23%
Total Cash Equivalents		\$ 207,883,210	
Investments:			
Sinking Fund (QSCB)	\$ 24,579,006		1.91%
Investment - Surplus	\$ 234,332,538		4.65%
Investment-FIT	\$ 105,923,724		2.57%
SBE Debt Service (CO&DS) Fund	\$ 28,860		1.01%
Total Investments		\$ 364,864,128	
Total/Average - Cash Equivalents and Investments		\$ 572,747,338	3.63%

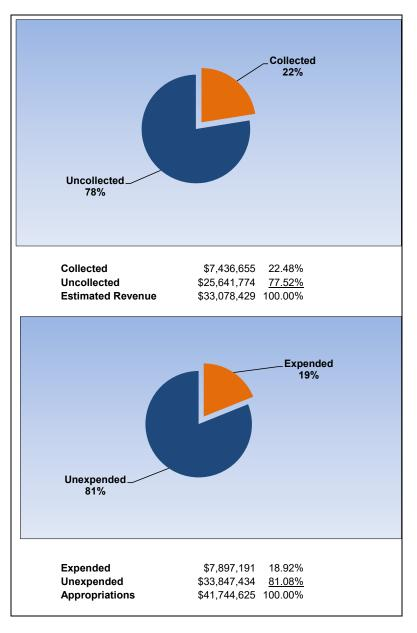


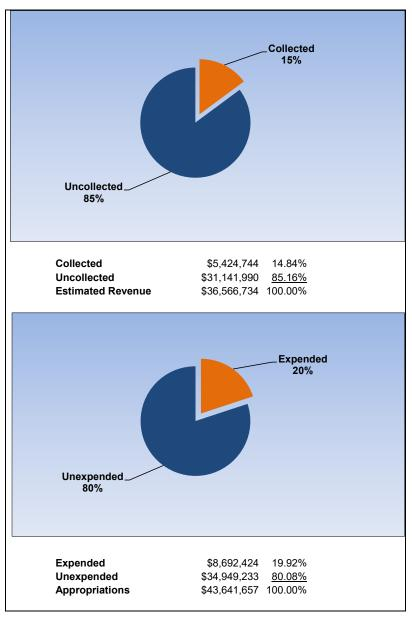
#### **General Fund**



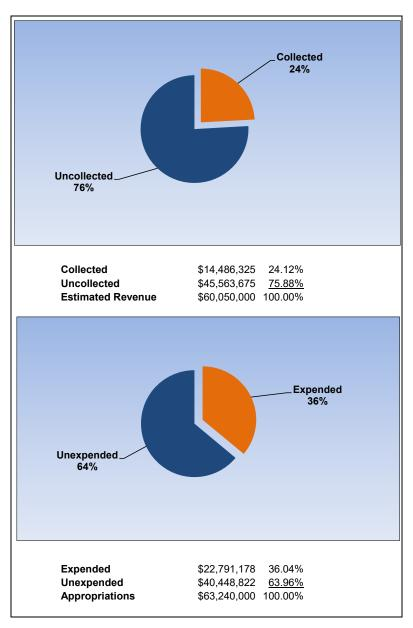


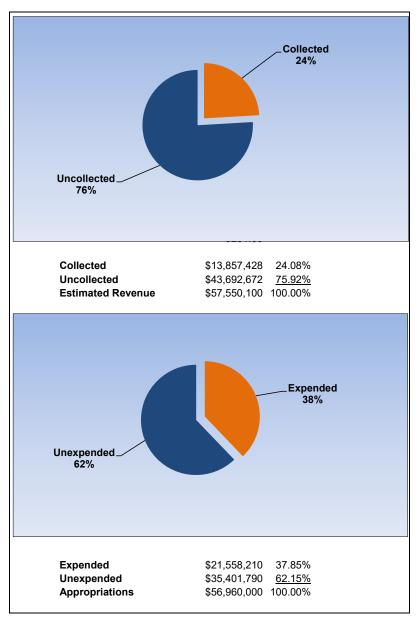
#### **School Nutrition Services**





#### **Health Insurance Fund**





### **Property Casualty Loss Fund**

